FFT KS2 2020 Provisional Summary Analysis St Michael's Church of England Primar.. (3543305) 29

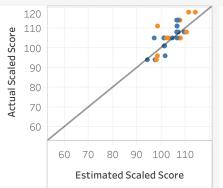
Total pupils Pupils with KS1	29 29	School	FFT 'National	School	Pink bar = FFT
rupiis with tor	-	tainment	Attainment'	Value Added*	Reading Scaled Score 'national attainment'
% Expected standard+ (Re	, Wr, Ma)	83%	70%	+18%	1 106
% Higher standard (Re, Wi	r, Ma)	14%	15%	+5%	Writing Scaled Score
Average Scaled Score (Re,	GPS, Ma)	107.6	106	+2.9	109
Average Scaled Score (Re,	Ma)	106.6	105	+2.2	
% Expected standard+ Rea	ading	83%	79%	+6%	Maths Scaled Score
% Higher standard Readin	g	28%	32%	+5%	107
Scaled Score Reading		105.9	105	+1.7	GPS Scaled Score
% Expected standard+ Wr	iting	93%	76%	+21%	
% Higher standard Writing	9	34%	20%	+22%	110
Scaled Score Writing		108.6	105	+4.0	60 70 80 90 100 110 120
% Expected standard+ Ma	ths	93%	78%	+16%	Scaled Score Value Added
% Higher standard Maths		31%	27%	+11%	Reading +1.7
Scaled Score Maths		107.2	105	+2.7	5
% Expected standard+ GPS	5	90%	76%	+16%	
% Higher standard GPS		52%	29%	+31%	
Scaled Score GPS		110.1	107	+4.4	GPS +4.4
* School VA is based on progre	ess It is no	t the differen	ce between School & N	Jational attainment	-1 0 1 2 3 4 5

* School VA is based on progress. It is not the difference between School & National attainment.

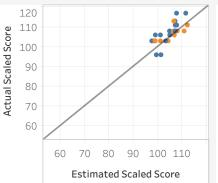
Value Added progress for pupil groups

	Pupils	Reading Scaled Score	Reading Value Added	Writing Scaled Score	Writing Value Added	Maths Scaled Score	Maths Value Added
All Pupils	29	105.9	+1.7	108.6	• +4.0	107.2	+2.7
Female	11	107.2	+2.4	110.7	•+5.6	106.3	+1.3
Male	18	105.2	+1.3	107.3	•+3.0	107.7	• +3.5
		110.0	• • • •	440.0			
Higher attainers	1	118.0	+4.1	118.0	• +4.6	111.0	-1.5
Middle attainers	22	107.3	+1.6	109.5	• +3.6	108.3	+2.6
Lower attainers	6	99.0	+2.0	103.7	•+5.4	102.3	• +3.9
Not FSM6	27	106.0	+1.7	108.9	• +4.2	107.1	+2.5
FSM6	2	105.0	+2.6	105.0	+1.8	108.5	• +5.6
Not SEN	26	107.0	+2.0	109.1	• +3.8	107.5	+2.5
SEN	3	97.0	-0.7	104.3	•+5.7	104.0	•+4.9
Autumn	11	108.5	+2.1	110.2	• +3.6	108.6	+2.4
Spring	4	103.5	-0.8	107.8	•+3.2	106.8	+2.3
Summer	14	104.6	+2.2	107.6	• +4.6	106.1	+3.1

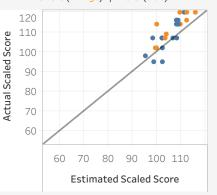








GPS: Value Added Scatterplot Female (orange) | Male (blue)



v1r1

3543305